

EXCELON® 74
Pressure Relief Valve
3/8", 1/2", 3/4" Port Sizes

- EXCELON design allows in-line or modular installation
- Push to lock adjusting knob with tamper resistant accessory
- Easily disassembled for servicing without removal from air line
- Helps protect air operated equipment from over pressure by retarding excessive pressure build up
- Modular installations with EXCELON 72, 73, and 74 series can be made to suit particular applications



Technical Data

Fluid: Compressed air

Operating temperature*: -20° to 80°C (0° to 175°F)

 * Air supply must be dry enough to avoid ice formation at temperatures below +2°C (+35°F).

Gauge ports:

Materials:

1/4 PTF with PTF main ports Rc1/4 with ISO Rc main ports Rc1/8 with ISO G main ports

Body: Aluminum Bonnet: Aluminum

Valve: Aluminum and Nitrile

Elastomers: Nitrile Bottom plug: Acetal

Ordering Information

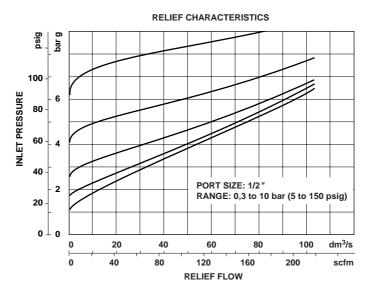
See *Ordering Information* on the following pages.

ISO Symbol





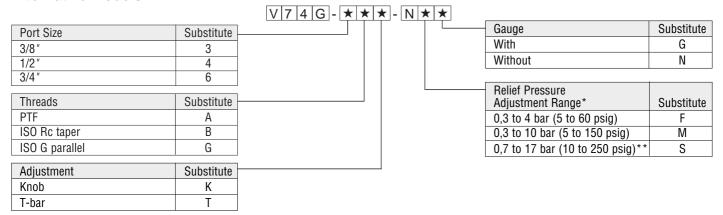
Typical Performance Characteristics



Ordering Information. Models listed include ISO G parallel threads, knob adjustment, and a 0,3 to 10 bar (5 to 150 psig) relief pressure adjustment range*.

Port Size	Model	Weight kg (lb)
G3/8	V74G-3GK-NMN	0,69 (1.53)
G1/2	V74G-4GK-NMN	0,68 (1.50)
G3/4	V74G-6GK-NMN	0,67 (1.47)

Alternative Models

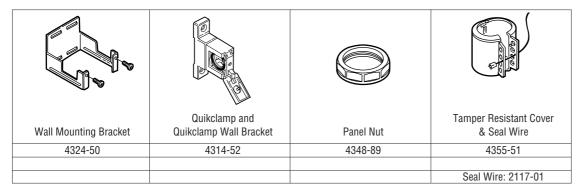


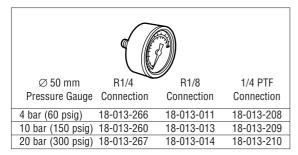
^{*} Relief valve can be adjusted to pressures in excess of, and less than, those specified. Do not use these units to control pressures outside of the specified ranges.

^{**} Units with 17 bar (250 psig) relief pressure range are available only with the T-bar adjustment; therefore substitute *T* at the 7th position and *S* at the 9th position.



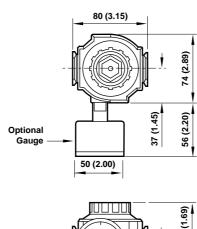
Accessories

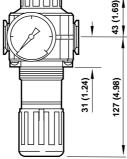


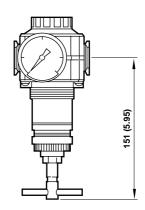


Dimensions mm (inches)

Panel mounting hole diameter: 52 mm (2.06") Panel thickness: 2 to 6 mm (0.06" to 0.25")





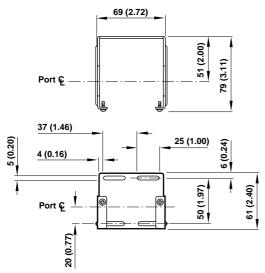




Bracket Mounting

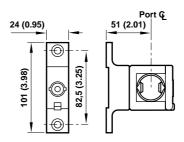
Mounting Bracket

Use 5 mm (3/16") screws to mount bracket to wall.



Quikclamp and Quikclamp Wall Bracket

Use 6 mm (7/32") screws to mount bracket to wall



Bracket Kit Reference

Item	Part Number
Wall Bracket	4324-50
Quikclamp and Quikclamp Wall Bracket	4314-52

Service Kits

Item	Type	Part Number
Service kit	Diaphragm & Seal	4384-700

Service kit includes diaphragm, bottom plug o-ring.

Warning

These products are intended for use in industrial compressed air systems only. Do not use these products where *pressures* and *temperatures* can exceed those listed under '**Technical Data**'.

Before using these products with fluids other than those specified, for non-industrial applications, life-support systems, or other applications not within published specifications, consult Norgren.

Through misuse, age, or malfunction, components used in fluid power systems can fail in various modes. The system designer is warned to consider the failure modes of all component parts used in fluid power systems and to provide adequate safeguards to prevent personal injury or damage to equipment in the event of such failure.

System designers must provide a warning to end users in the system instructional manual if protection against a failure mode cannot be adequately provided.

System designers and end users are cautioned to review specific warnings found in instruction sheets packed and shipped with these products.