

SINGLE SHUT OFF QUICK RELEASE COUPLINGS 233 Series

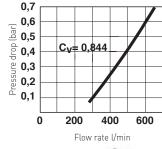


Single shut off: The plug designed straight through, coupling shuts off immediately when connection is broken. The ideal solution for operating compressed air tools.

Single handed operation Compact robust construction High flow, low pressure drop Wide range of connections

Air inlet pressure

6 bar





Socket - male thread

233210018
233210028



Socket -	female	thread	-

Socket - hose barb

ID Hose

4

6

9

BSPP	MUDELS
1/8	233220018
1/4	233220028

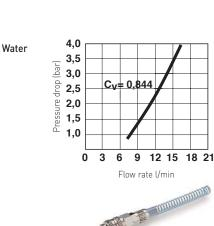




Socket - push on fittir	ng
0/D I/D tube	MODELS
6/4	233260400
8/6	233260600

For further information

www.norgren.com/info/en7-089



Socket - spring guard

0/D I/D tube

6/4 8/6

6/4

8/6



MODELS

Socket - push on panel mounted

0/D I/D tube MODELS 233280400 233280600



BSPP MODELS 233110018 1/8 1/4 233110028



BSPP	MODELS
1/8	233120018
1/4	233120028

TECHNICAL DATA

Operating pressure: 0 to 35 bar

Working temperature: -20°C to +100°C

Nominal diameter: $5 = 20 \text{mm}^2$

Air flow:


560 l/min (6 bar inlet, pressure drop 0,5 bar)

COMPATIBILITY

Rectus 21, Rectus 90 Camozzi Ewo Kani

MATERIALS

Coupling: Back body - brass, nickel plated Valve body - brass, nickel plated Sleeve - brass, nickel plated Valve - brass Spring and locking ring - AISI 301 Locking balls - AISI 420 Seals - NBR Plug: Plug - brass, nickel plated



Plug - spring guard 0/D I/D tube MODELS 233190400 6/4 8/6 233190600